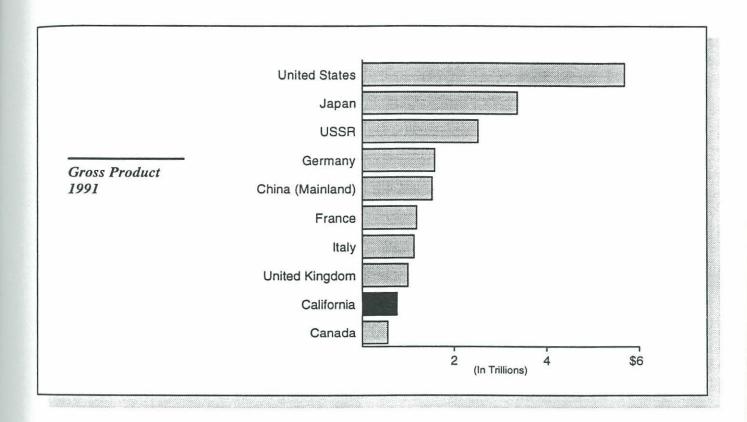


# Perspectives on California's Budget and Economy

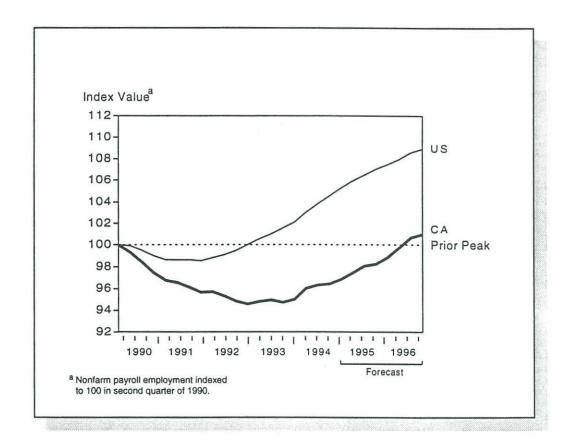
Presented To Pharmaceutical Research and Manufacturers of America



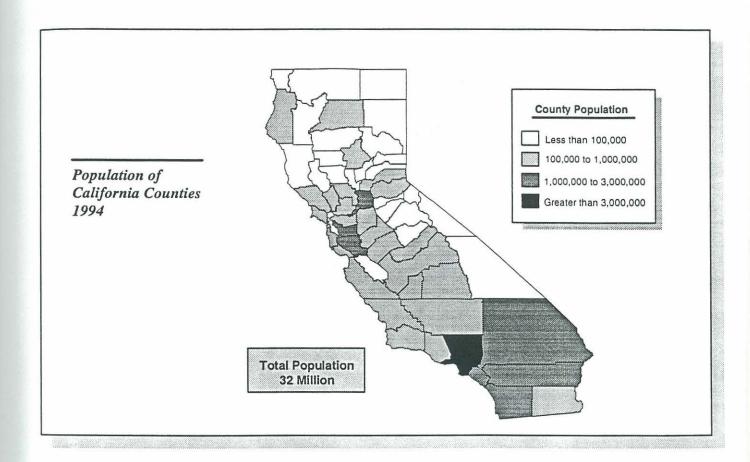




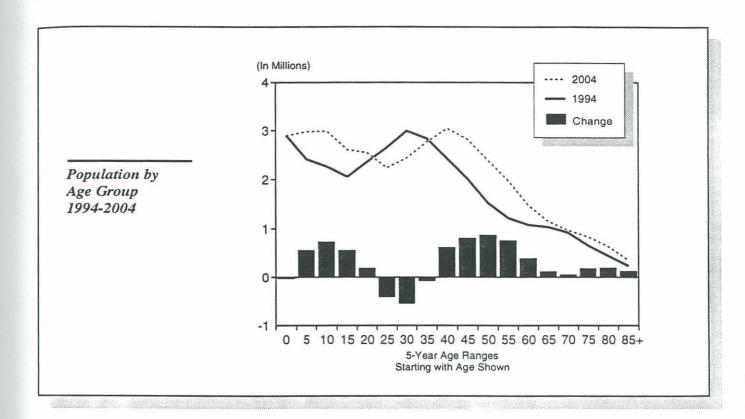
#### California Employment Rising But Still Trailing Nation













# July Two-Year Budget Plan Out of Balance

#### (Dollars in Billions)

	General Fund Impact <sup>a</sup>
Reduced 1993-94 carryover deficit	\$0.5
1994-95 Improved revenues Spending increases	\$0.8 -0.4
1995-96 Improved revenues Spending increases Reduced encumbrance obligations	\$0.6 -0.3 \$0.1
Underlying Improvement	\$1.3
Federal immigrant funds <sup>b</sup> 1994-95 1995-96	-\$0.7 -2.6
Federal funds shortfall	-\$3.3
Budget Gap	-\$2.0

<sup>&</sup>lt;sup>a</sup> Measures change between July 1994 and January 1995 budget estimates. Excludes Governor's proposed budget solutions and proposals, including realignment and tax reduction.

<sup>&</sup>lt;sup>b</sup> Based on current federal appropriations and authorizations.



### Governor's Proposed Resolution Of the 1995-96 Budget Gap<sup>a</sup>

#### (In Billions)

Program reductions/savings	
Welfare	
AFDC grant reductions and reforms	\$0.4
SSI/SSP grant reductions	0.4
Restrict eligibility	0.1
Medi-Cal	
Eliminate optional benefits and prenatal services for undocumented persons Various cost containment measures	0.2
Proposition 98—tax cut reduces school funding guarantee	0.1
Other reductions/savings	0.2
Augment funding for disasters and emergencies	-0.1
Other augmentations, including REACH and AIM	-0.1
Subtotal	\$1.4
Shifts to other levels of government	
Federal Government	
Additional reimbursements for illegal immigrant costs	\$0.5
Increased refugee funding	0.1
Eliminate SSI/SSP administrative charge	0.1
Counties—unfunded realignment costs	\$0.2
Subtotal	\$0.9
Taxes	
Tax reduction proposal	-\$0.2
Total solutions	\$2.1
Establish 1995-96 General Fund reserve	\$0.1
a Detail does not add to totals due to rounding.	



### State Revenues in 1995-96<sup>a</sup>

(In Billions)

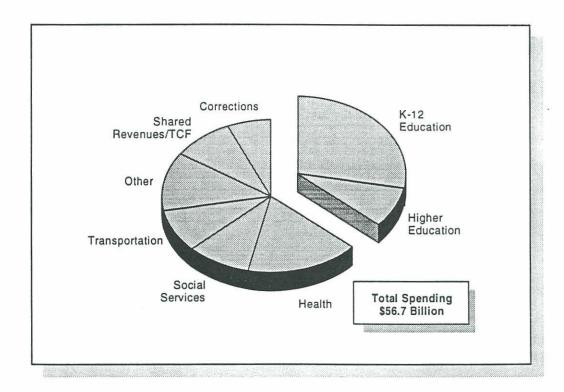
General Fund Revenues		Total State Revenues \$57.6 Billion <sup>a</sup>	Special Fund Revenues	
(In Billions)			(In Billions)	
Personal Income		0.0	Motor Vehicle-Related	
Taxes	\$19.5		Taxes	\$7.5
Sales and Use			Sales and Use	
Taxes	14.9		Taxes <sup>b</sup>	4.1
Bank and Corporation		Tobacco-Related		
Taxes	4.8		Taxes	0.5
All Other	3.3		All Other	3.0
Total	\$42.5		Total	\$15.1

a Includes transfers. Detail may not add to totals due to rounding.

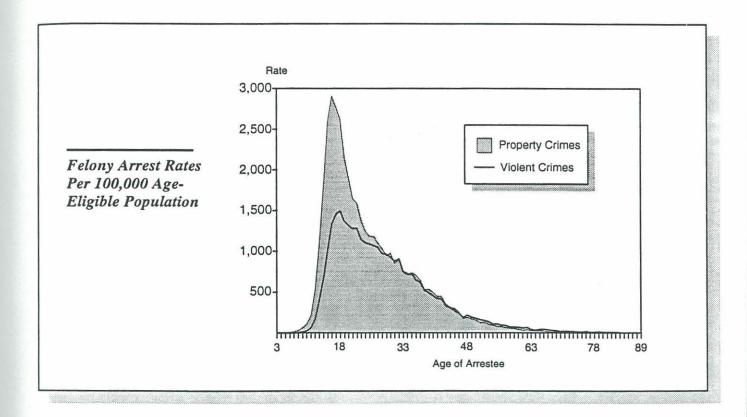
b Includes \$1.6 billion to Local Revenue Fund, \$0.7 billion to Children's Social Services Account (proposed), and \$0.2 billion for transportation-related purposes. Also includes \$1.6 billion allocated to Local Public Safety Fund which is not included in Governor's Budget totals.




## Total State Spending By Major Program 1995-96









#### Prison Population Exceeds Design Capacity 1984-85 Through 1999-00

(Inmates in Thousands)

