# California's Fiscal Outlook



Presented to:

California School Boards Association, Annual Education Conference

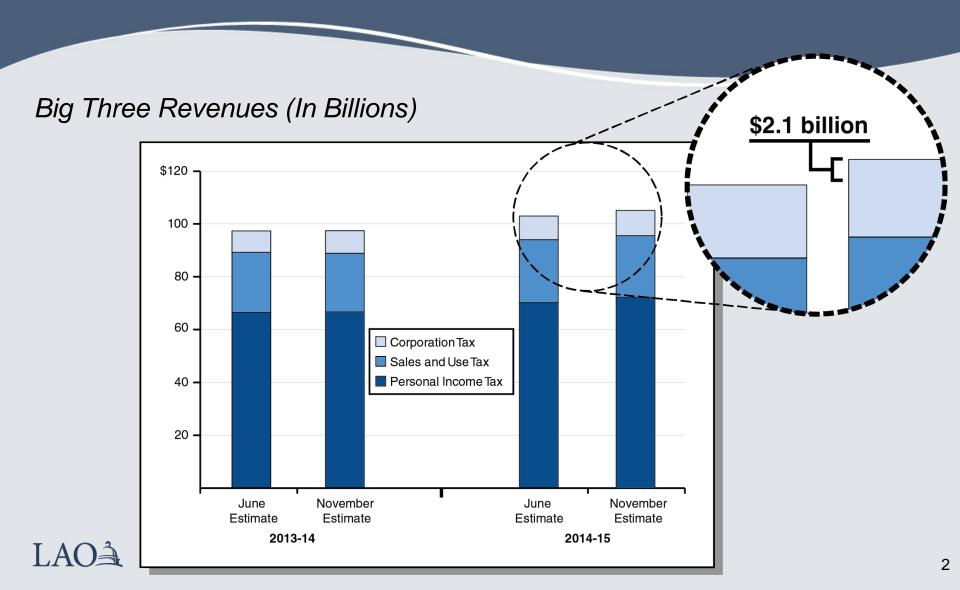
December 15, 2014

**Legislative Analyst's Office** 

## State's Fiscal Outlook



## Revenue Up Slightly in 2013-14, More Notably in 2014-15



## LAO General Fund Condition Under Main Scenario

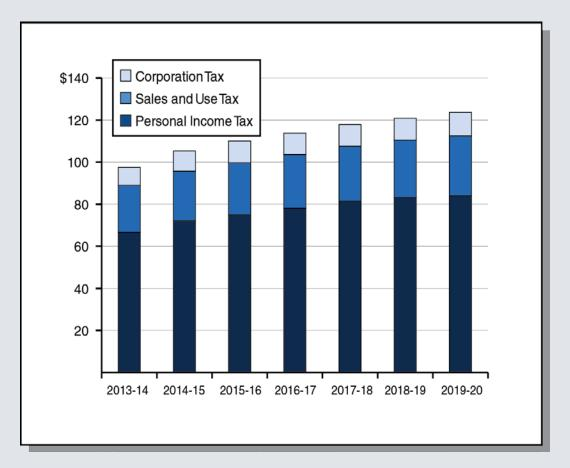
### (In Millions)

	2013-14	2014-15	2015-16
Prior-year fund balance	\$2,186	\$3,680	\$836
Revenues and transfers Expenditures Difference between revenues and expenditures	102,277 100,783 \$1,494	107,442 110,286 -\$2,843	111,397 110,638 \$760
Ending fund balance Encumbrances	\$3,680 -955	\$836 -955	\$1,596 -955
SFEU balance	2,725	-119	641
Reserves SFEU Balance Pre-Proposition 2 BSA balance Proposition 2 BSA balance Total Reserves	2,725 — — — \$2,725	-119 1,606 — \$1,488	641 1,606 1,974 \$4,222



### **Revenue Outlook**

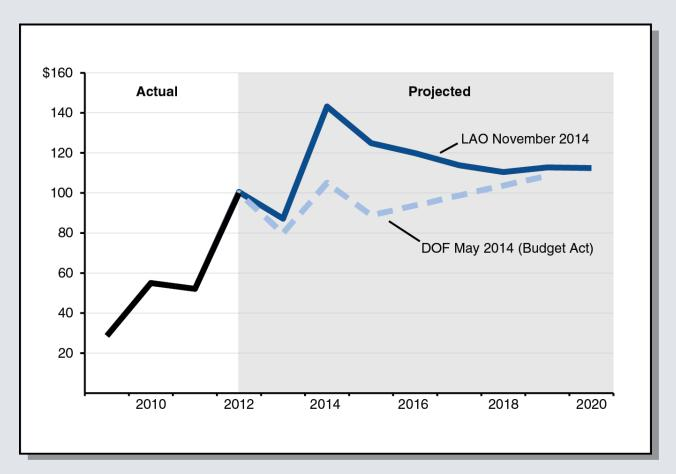
### Big Three Revenues Under Main Scenario (In Billions)





## LAO Main Scenario: Lower Capital Gains After 2014

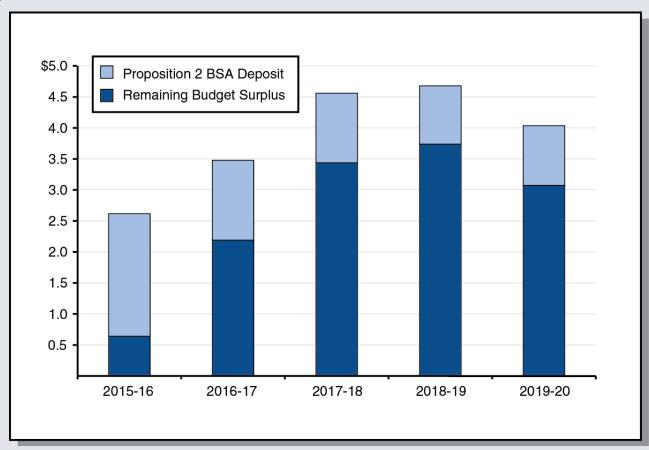
#### Net Capital Gains on Resident Tax Returns (In Billions)





## LAO Main Scenario: Reserve Deposits and Future Surpluses

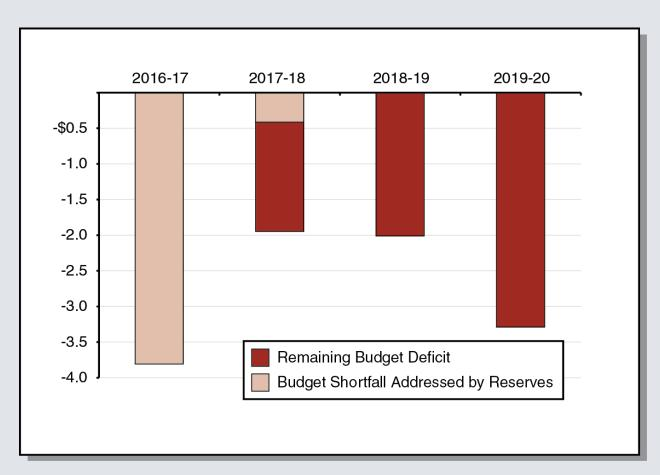
#### (In Billions)





## \$4.2 Billion Reserve Could Cover 2016-17 Shortfall in Hypothetical Economic Slowdown

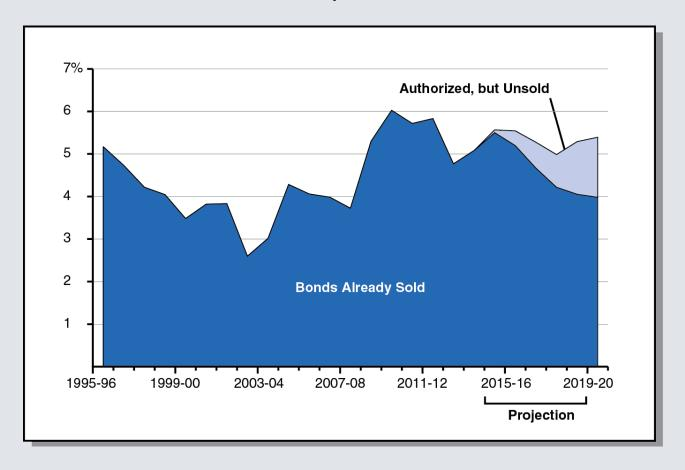
#### (In Billions)





### LAO Main Scenario: Debt-Service Ratio Remains Under 6 Percent

#### Percent of General Fund Revenues Spent on Debt Service



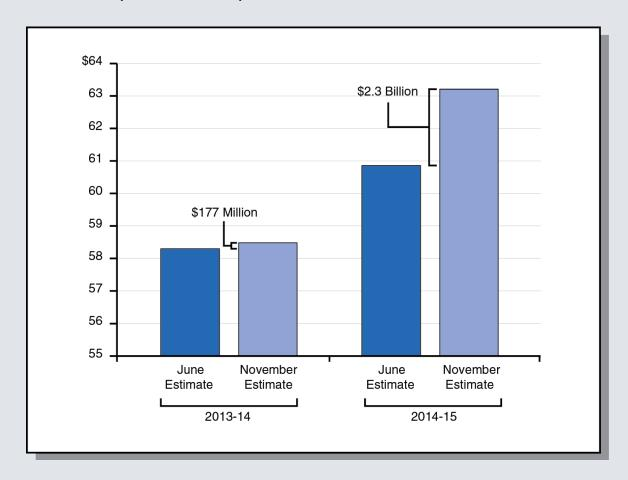


## **Education Outlook**



## 2013-14 Minimum Guarantee Up Slightly, 2014-15 Guarantee Up Significantly

#### Minimum Guarantee (In Billions)





## Considerable New Proposition 98 Funding Projected for 2015-16

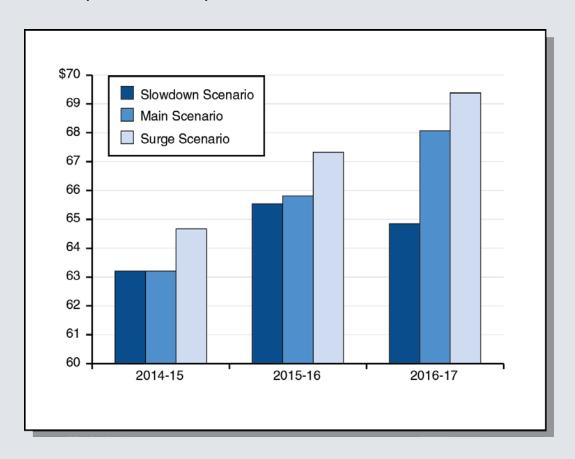
#### LAO Main Scenario (In Millions)

2014-15 Budget Act Spending Level	\$60,859
Back out one-time actions:	
K-14 deferral paydowns	-662
K-14 mandate backlog	-337
Career Pathways Trust	-250
CCC maintenance and instructional support	-148
CCC Economic and Workforce Development	-50
Preschool quality activities and facility loans	-35
CCC technology infrastructure	-1
Total one-time actions	-\$1,483
2014-15 Ongoing Spending	\$59,377
Annualize approved preschool slots	\$15
New Funds Available in 2015-16	\$6,419
2015-16 Minimum Guarantee	\$65,810



## Under Slowdown Scenario, Guarantee Drops Between 2015-16 and 2016-17

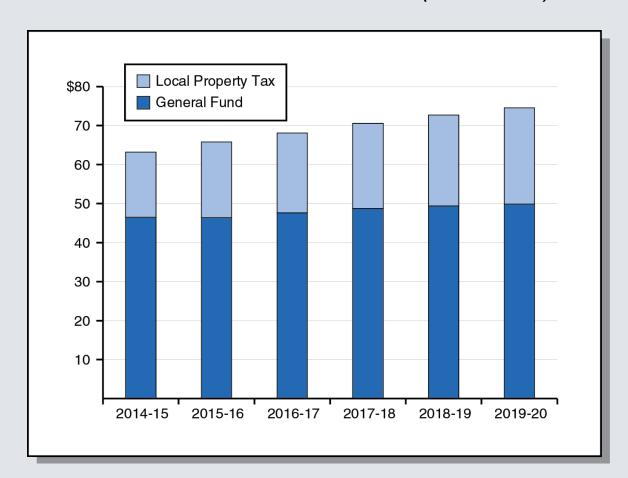
#### Minimum Guarantee (In Billions)





### **Proposition 98 Outlook**

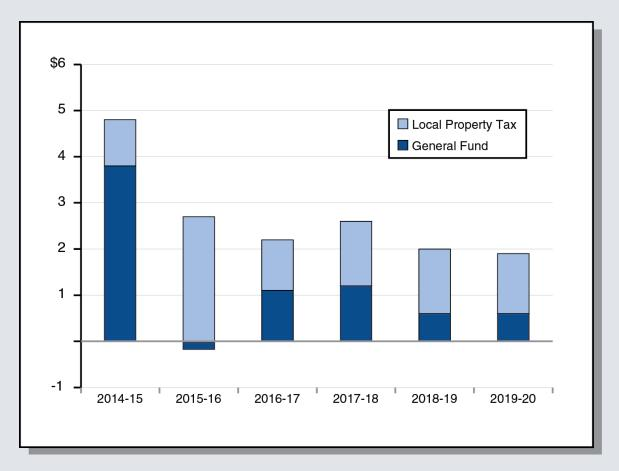
### Minimum Guarantee Under LAO Main Scenario (In Billions)





## Increase in Guarantee Largely Funded by Growth in Local Property Tax Revenue

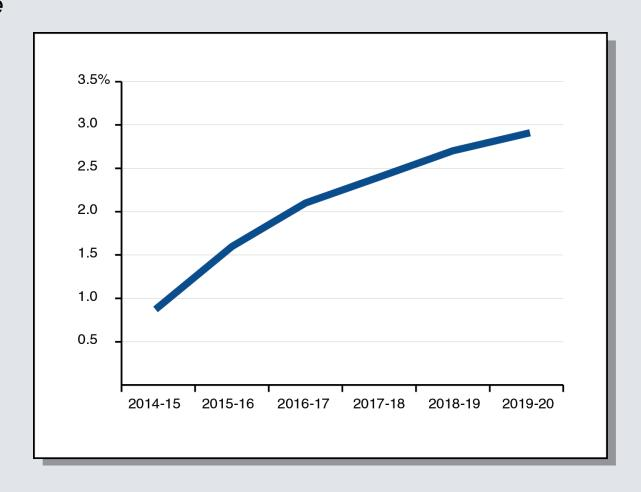
#### Change in Minimum Guarantee From Prior Year (In Billions)





## K-14 Cost-of-Living Adjustment (COLA) on the Rise Throughout Forecast Period

#### COLA Rate





## lao.ca.gov

